


Product: Mouse Factor Related Apoptosis (FAS) ELISA Kit Catalog NO.: NST-27018 Assay Type: Sandwich Research Area: Apoptosis Synonyms: CD95; ALPS1A; ALPS1-A; APO1; APT1; FAS1; FASTM; TNFRSF6; Fas Receptor; TNF Receptor Superfamily Member 6; Tumor Necrosis Factor Receptor Superfamily Member 6 Detection Range: 0.78-50 ng/mL Sensitivity: 0.24 ng/mL

Standard Preparation

Reconstitute the **Standard** with 1.0 mL of **Universal Diluent**, keep for 10 minutes at room temperature, shake gently(not to foam). The concentration of the standard in the stock solution is 50 ng/mL. Please prepare 7 tubes containing 0.5 mL **Universal Diluent** and produce a double dilution series according to the picture shown below. Mix each tube thoroughly before the next transfer. Set up 7 points of diluted standard such as 50 ng/mL, 25 ng/mL, 12.5 ng/mL, 6.25 ng/mL, 3.12 ng/mL, 1.56 ng/mL, 0.78 ng/mL, and the last EP tube with **Universal Diluent** is the blank as 0 ng/mL.



Typical Data

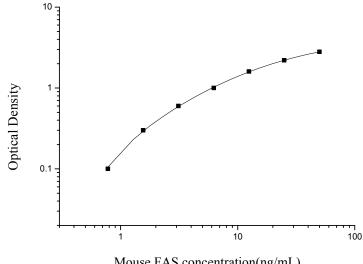
As the OD values of the standard curve may vary according to the conditions of the objective assay, the experimenter should fit a standard curve for each test. Typical standard curve provided below is for reference only.



Wuhan NewEast Biotechonology Co.Ltd

www.neweastbio.com.cn





Mouse FAS concentration(ng/mL)

Specificity

This assay has high sensitivity and excellent specificity for detection of Mouse FAS. No significant cross-reactivity or interference between Mouse FAS and analogues is observed. Note: Limited by current skills and knowledge, it is impossible for us to complete the crossreactivity detection between Mouse FAS and all the analogues, therefore, cross reaction may still exist.

Recovery

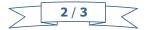
Matrices listed below were spiked with certain level of recombinant Mouse FAS and the recovery rates were calculated by comparing the measured value to the expected amount of Mouse FAS in samples.

Matrix	Recovery range(%)	Average(%)
Serum(n=10)	88-106	97
EDTA plasma(n=10)	80-96	88
Heparin plasma(n=10)	83-99	91

Linearity

The linearity of the kit was assayed by testing samples spiked with appropriate concentration of Mouse FAS and their serial dilutions. The results were demonstrated by the percentage of calculated concentration to the expected.

Sample	1:2	1:4	1:8	1:16
Serum(n=10)	83-110%	84-107%	81-106%	79-107%
EDTA plasma(n=10)	78-105%	79-99%	75-98%	76-94%
Heparin plasma(n=10)	85-103%	81-102%	83-98%	80-92%



Wuhan NewEast Biotechonology Co.Ltd

www.neweastbio.com.cn



Precision

Intra-assay Precision (Precision within an assay): Three samples with low, middle and high level Mouse FAS were tested 20 times on one plate, respectively.

Inter-assay Precision (Precision between assays): Three samples with low, middle and high level Mouse FAS were tested on 3 different plates, 8 replicates in each plate.

CV (%) = SD/meanX100 Intra-Assay: CV< 10% Inter-Assay: CV< 12%

Stability

The stability of ELISA kit is determined by the loss rate of activity. The loss rate of this kit is less than 10% within the expiration date under appropriate storage condition.

Main components	37℃ for 7 days	-20℃ for 12 months
Average(%)	90	95-100

To minimize extra influence on the performance, operation procedures and lab conditions, especially room temperature, air humidity, incubator temperature should be strictly controlled. It is strongly suggested that the same operator performs the whole assay from the beginning to the end.

